Tax Administration 2023

Comparative Information on OECD and Other Advanced and Emerging Economies

The information in this document relates to Fiscal Year 2021 and is based on the OECD report *Tax Administration 2023: Comparative Information on OECD and Other Advanced and Emerging Economies* (TAS 2023), data for which has been provided by participating tax administrations through the International Survey on Revenue Administration (ISORA). The report provides internationally comparative data on aspects of tax systems and their administration in 58 OECD and other advanced and emerging economies. For the definitions of the terms used, please consult TAS 2023.



Argentina (ARG)

Collection and expenditure

Total net revenue collected (in millions of local currency)

10 468 692

Total operating expenditure of the tax administration (in millions of local currency)

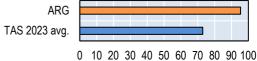
114 658

As a percent of total government revenue PIT CIT VAT SSC Other

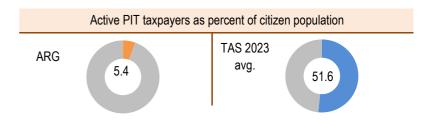
67.5 8.7 13.7 31.0 22.7 23.9

Salary cost as percent of operating expenditure

ARG

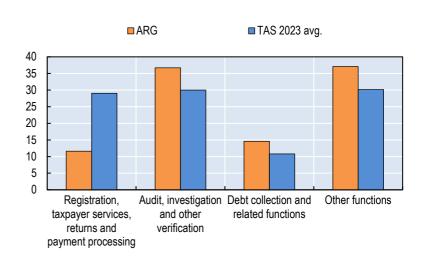


	Active taxpayers (in millions)		
ayer latior	PIT	CIT	VAT
Тахр рори	2.48	0.41	1.12

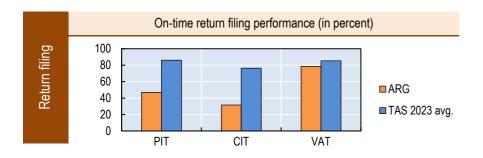


FTEs by function of the tax administration (in percent)

No. of FTEs of the 14 600 tax administration TAS 2023 ARG avg Staff metrics (in percent) Staff under 45 years old 32.8 Staff 44.9 Staff with 10 or more 80.5 64.2 years of service Total female staff 45.7 56.3 Female executives 32.3 42.0 Staff hiring rate 1.1 6.1 Staff attrition rate 3.6 6.8



Argentina (ARG)



Returns filed electronically (in percent)				
	ARG	TAS 2023		
	ANG	avg.		
PIT	100.0	87.0		
CIT	100.0	94.9		
VAT	100.0	97.1		

Audits with adjustment as a percent of audits completed

TAS 2023 avg.

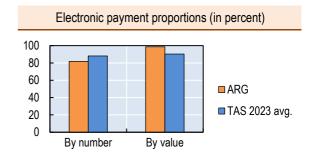
62.1

Additional assessments through audits	ARG	TAS 2023 avg.
as a percent of tax collections	1.1	3.7

Estimated percentage of total PIT withheld by third parties and subsequently paid to the administration

TAS 2023 avg.

81.3



Uo		ARG	TAS 2023 avg.
Debt Ilecti	Total year-end arrears as a percent of total net revenue	3.7	31.8
8	Collectable arrears as a percent of total year-end arrears	N.A.	55.2

Caveat

Tax administrations operate in varied environments, and the way in which they each administer their taxation system differs in respect to their policy and legislative environment and their administrative practice and culture. As such, a standard approach to tax administration may be neither practical nor desirable in a particular instance. Therefore, TAS 2023 and the observations it makes need to be interpreted with this in mind. Care should be taken when considering a jurisdiction's practices to fully appreciate the complex factors that have shaped a particular approach. Similarly, regard needs to be had to the distinct challenges and priorities each administration is managing.

Б	PIT: Personal income tax	SSC: Social security contributions
ger	CIT: Corporate income tax	FTEs: Full time employees
Le	VAT: Value added tax	N.A.: Data not available

Access the 2023 publication and data: https://oe.cd/TAS

Disclaimer: http://oe.cd/disclaimer

For more information Contact us by email: fta@oecd.org

Visit our public website: https://oe.cd/fta