



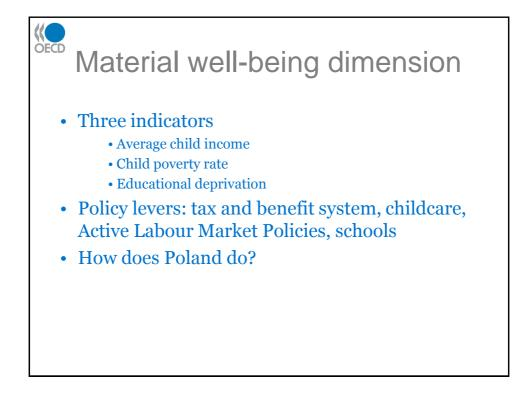
## Child well-being in Poland compared to selected OECD countries

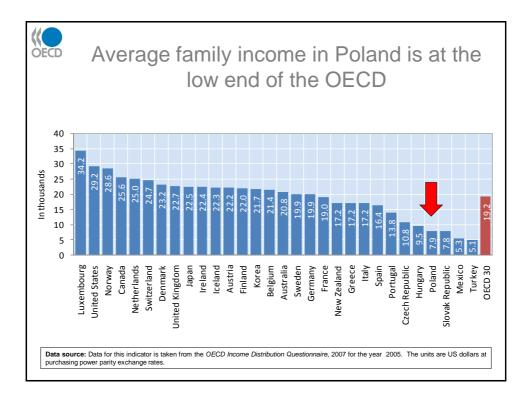
	Material well-	Housing &	Educational	Health &	Risky	Quality of
	being	Environment	well-being	safety	behaviours	school life
Czech Republic	18	24	19	5	23	17
Denmark	2	6	7	4	21	8
France	10	10	23	19	12	22
Germany	16	18	15	9	18	9
Hungary	20	21	12	11	25	7
Netherlands	9	17	4	8	9	3
Poland	28	22	8	14	20	15
Slovak Republic	27	25	24	1	22	25
Sweden	6	3	9	3	1	5
United Kingdom	12	15	22	20	28	4
United States	23	12	25	24	15	14

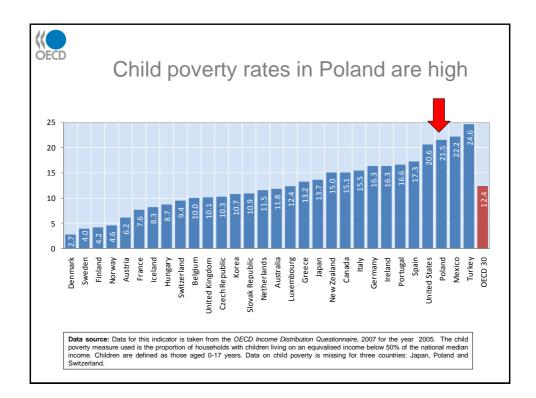
Notes: 1 is best ranked and 30 is worst-ranked in the OECD. Countries with grey shading are significantly lower than average, white is around the average and blue is significantly above average performance.

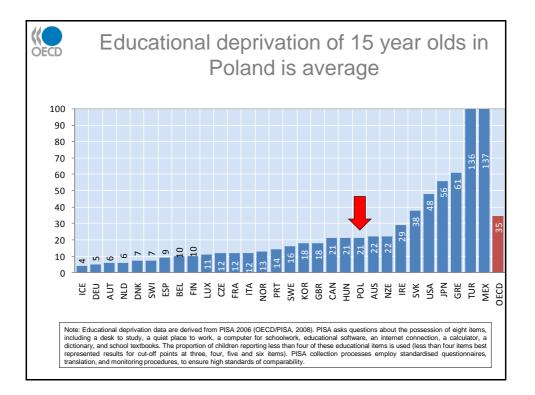
Compared to the rest of the OECD, Poland does poorly for children on Material well-being and Housing & Environment

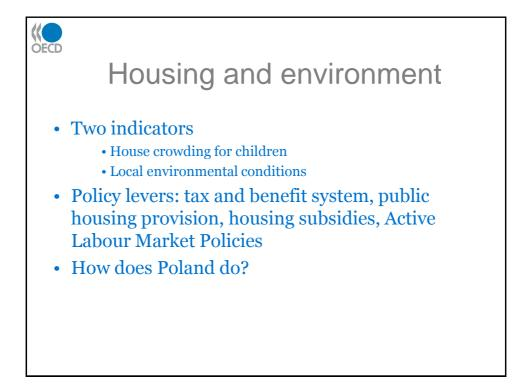
...examine the 5 indicators within these 2 dimensions in more detail...

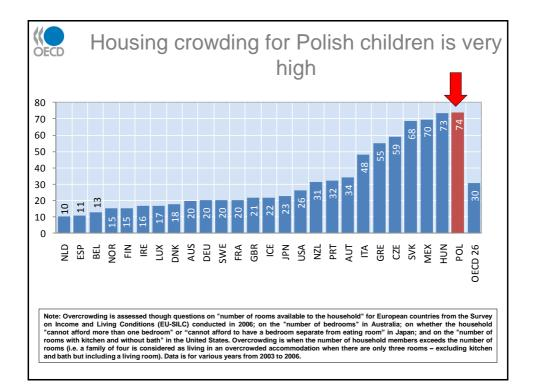


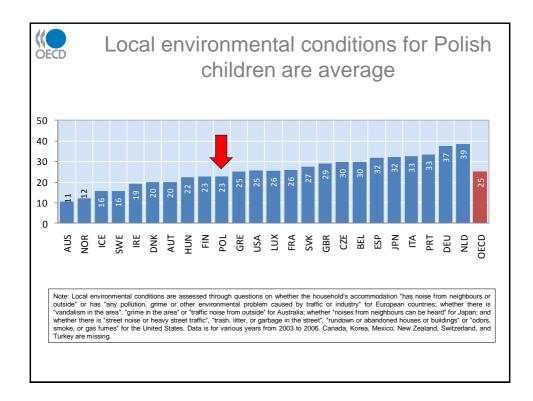


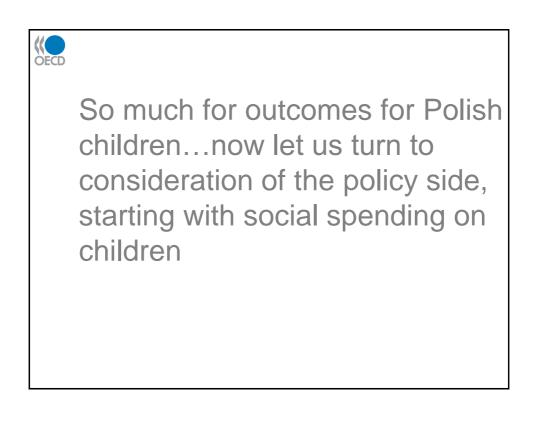


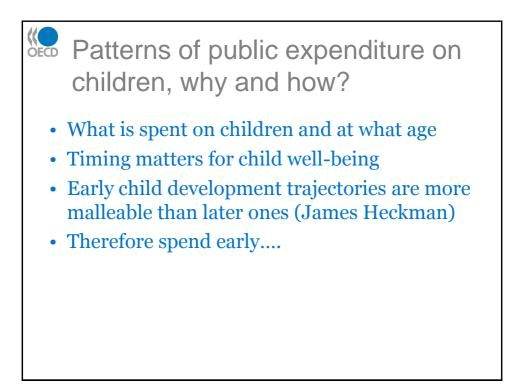


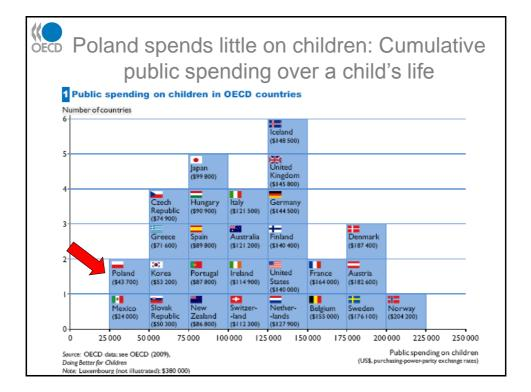


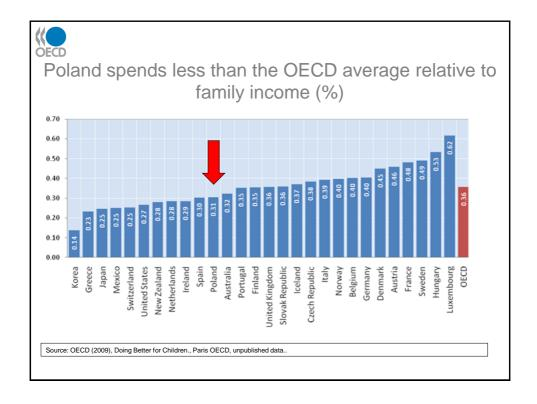


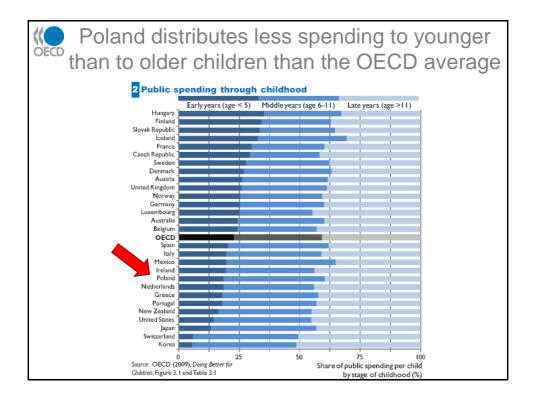


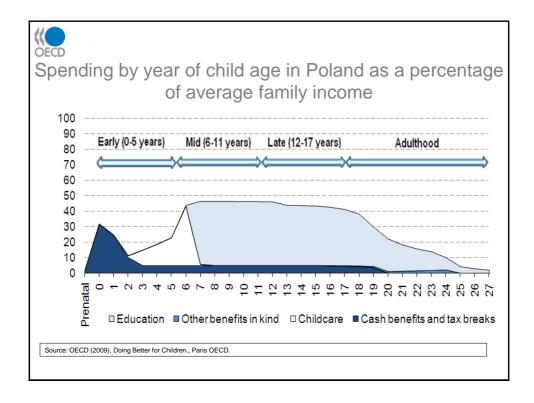


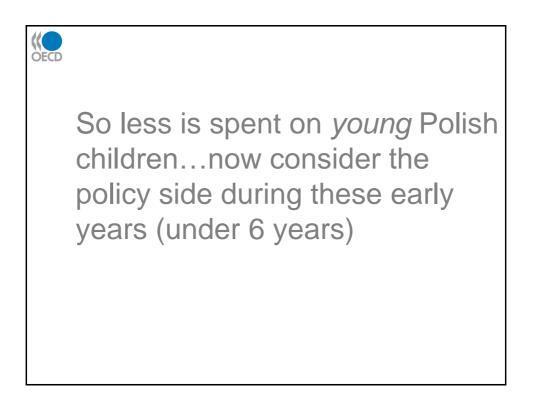




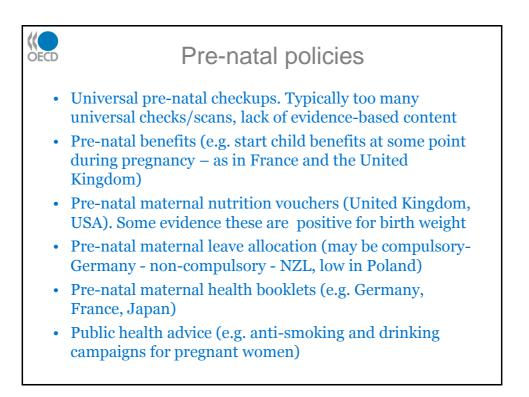









## Policies from conception to kindergarten to support children Three stages Prenatal Birth Post-natal up to compulsory school Considerable variation in policies across the OECD Evidence for the variation in policies is weak Much more work needed at a country level in evaluating whether these policies work for children

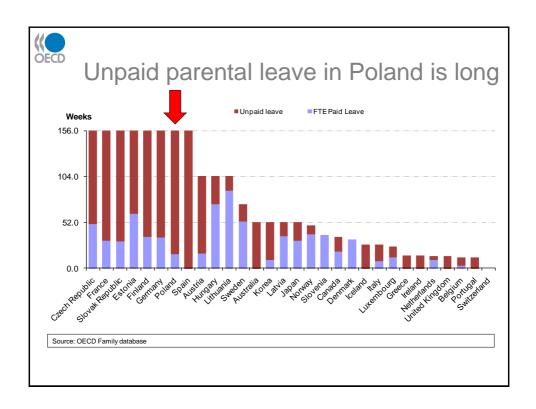


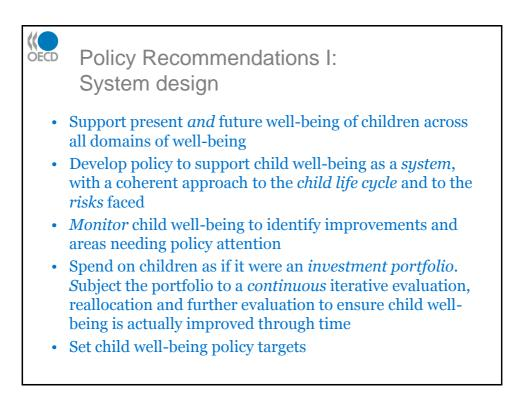


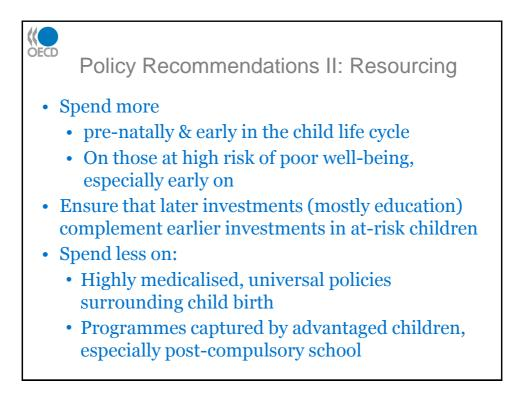


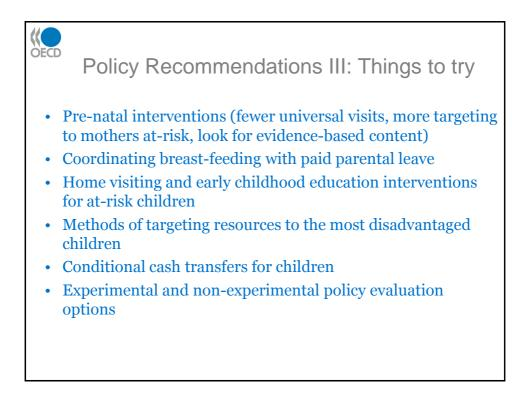


	he Polish early childhood system i	n
	he i blish early childhood system i	11
	context	
Medicalisatio	n of the pre-natal systems (births per obstetrician)	
Hi	gh	Low
4.2	◆	57.0
Days in hosp	ital following a normal hospital birth	
Lov	N	High
1.3	⊢₩	6.2
Medicalisatio Higi	n of the post-natal systems (births per paediatrician) h	Low
3.1	◆ ⊢	41.2
Enrolment ra	tes in child care/early childhood education around 2005 (3-5 years)	
Lov	V	High
33.9 %	• • • • • • • • • • • • • • • • • • •	100%
	Poland	









## **OECD**

While the quality of children's lives in Poland is not always good, is this compensated for by high numbers of children? No...aspects of the Polish child/family system are not working as well as they might

Polish fertility i	s relatively	low and not i	ebounding	
5	in recen	t years		
		5		
			Change in	
			total fertility	
	Total fertility		rate, 2000-	
	rate, 2008		2008	
Poland (24th lowest)	1.39	Poland (21st lowest	) 0.02	
Average OECD-30	1.71	Average OECD-30	0.06	
High: New Zealand	2.18	High: Sweden	0.36	
Low: Korea	1.19	Low: Mexico	-0.67	
Source: OECD Family database. Replace	ment fertility=2.1 children per wor	nan.		

