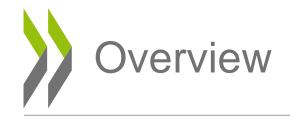
SERVICES TRADE POLICIES AND PERFORMANCE

Presentation at the Global Forum on Productivity, Budapest 27 June 2017 Hildegunn Kyvik Nordås, OECD/TAD





- The STRI
- The role of services in GVCs
- Policy Impact analysis
 - Aggregate data
 - Firm level data
- Policy implications



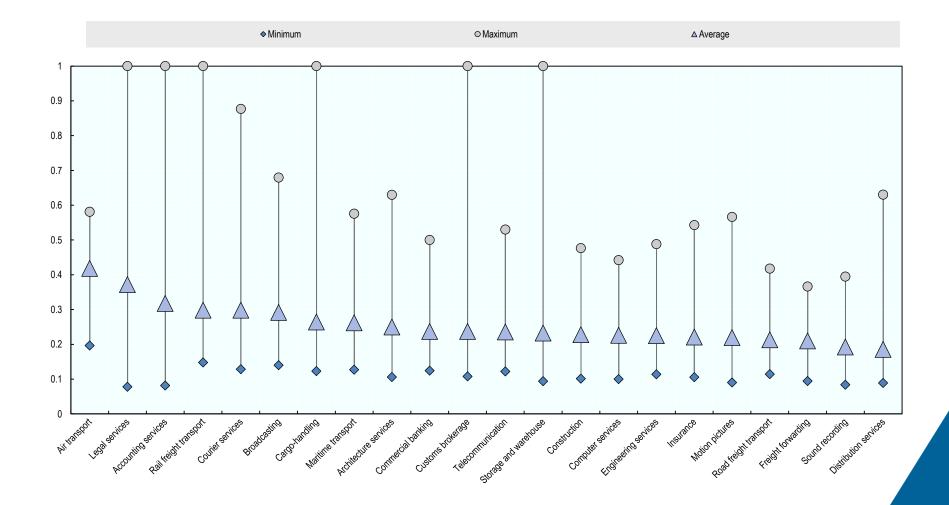


THE STRI



- A regulatory database
 - Standardised set of measures, with links to sources
 - 44 countries
 - 22 Sectors
 - 89024 observations per year
 - 3 years 2014, 2015, 2016
- A set of indices
 - Score and weight the measures in the database
 - Take values between 0 and 1
 - Regulatory heterogeneity indices
- Online tools
 - Compare your country
 - Interactive policy simulator
 - Country notes, sector notes, analytical papers



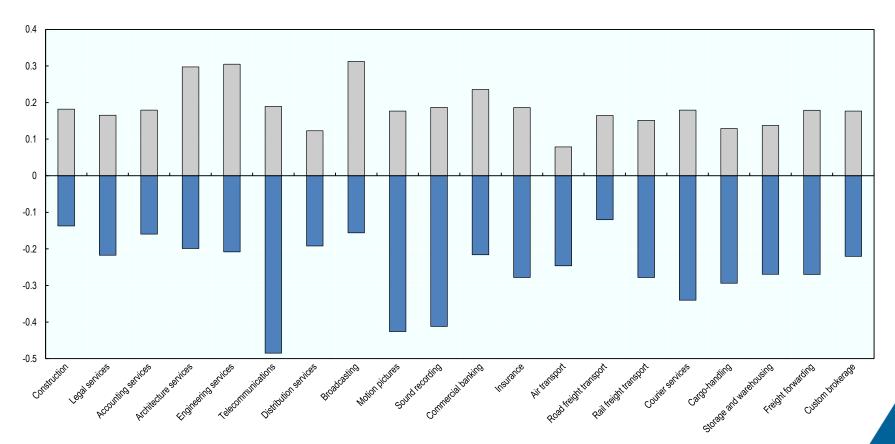




Cumulative decrease in scores across all countries (2014 to 2016)

Cumulative increase in scores across all countries (2014 to 2016)

Cumulative increase and decrease in scores



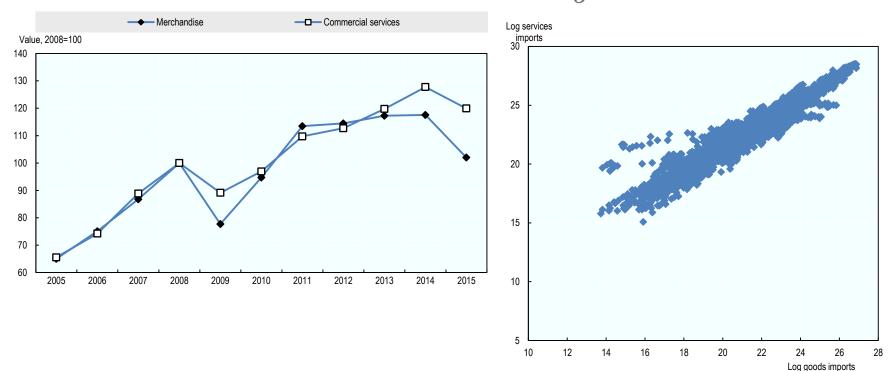


SERVICES TRADE AND GVC

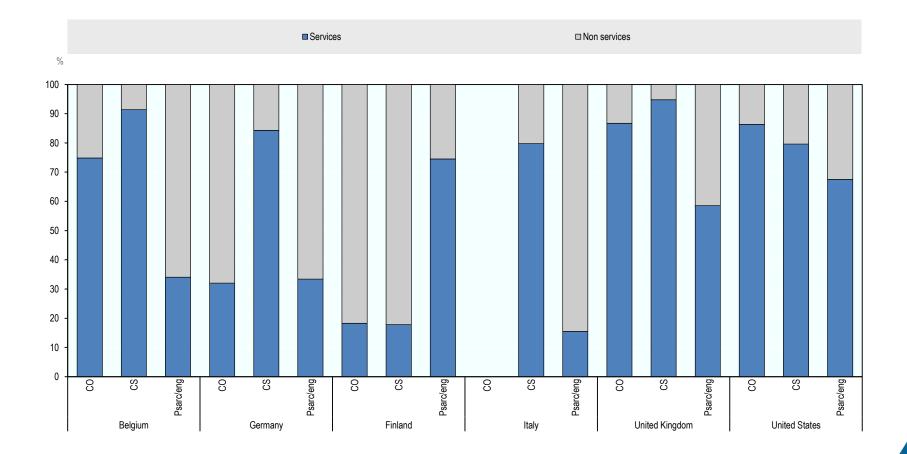
Goods and services trade complement each other

Global exports

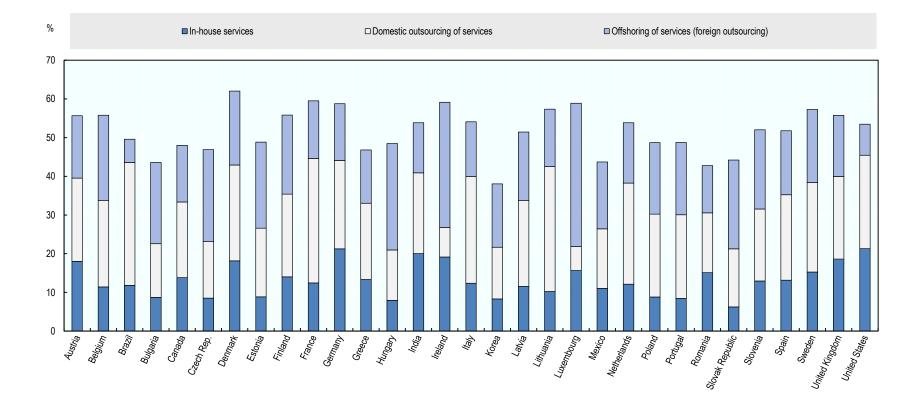
Imports all countries 1960-2015





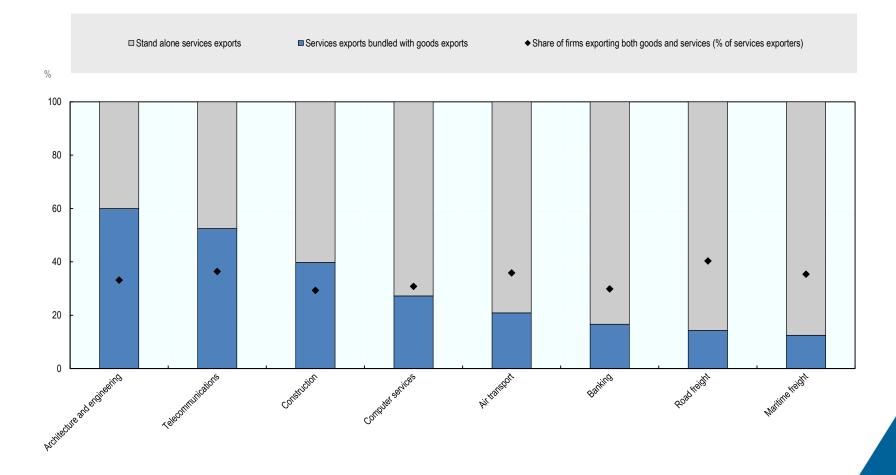


Services value added in manufacturing exports, 2011



Source OECD ICIO and Miroudot and Cadestin (2017)

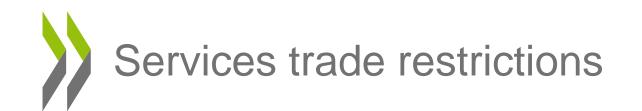
Share of bundled and non-bundled services exports in Belgium, 2014



Source: Rouzet et al. (2017)



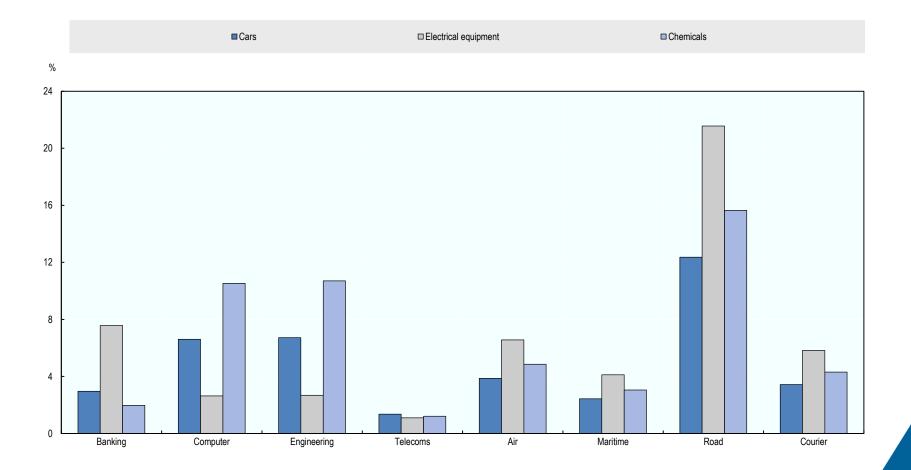
POLICY IMPACT ANALYSIS



- Impede services imports, but the impact on services exports is larger
- Protect incumbents allowing them to charge higher mark-ups
- Associated with a widening distance to best practice performance:
 - Lower telecommunications density and higher prices
 - Lower logistics performance indices
 - Less credit and higher interest margins in commercial banking
- The incidence of trade costs differs by firm, sector and country characteristics

Regulatory spill-overs to manufacturing exports

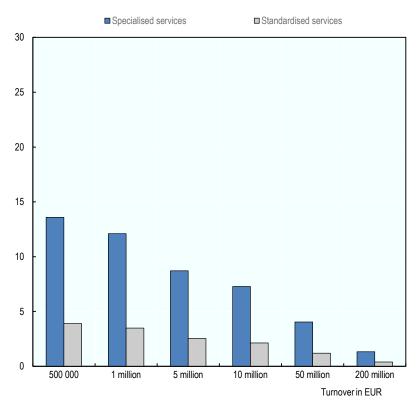
Impact of halving the distance to best practice STRI on manufacturing exports, average all countries

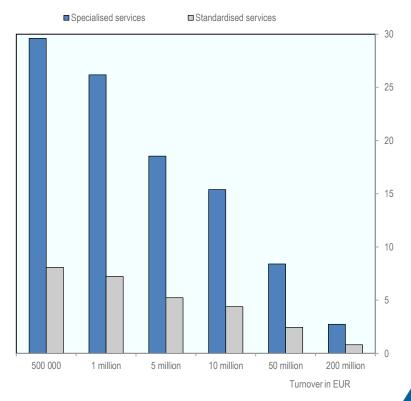


The burden of trade restrictions falls disproportionally on SMEs

(a) On cross-border exports

Addtional tariff equivalent STRI, %

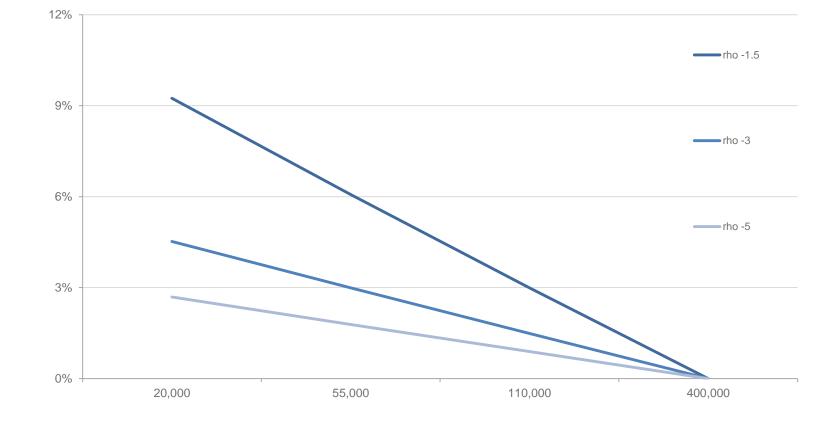




(b) On foreign affiliate sales

Addtional tariff equivalent STRI, %

The burden of trade restrictions falls disproportionally on less productive firms



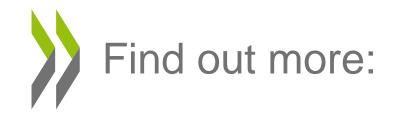
Labour productivity


Additional ad valorem tariff equivalent of STRI = 0.2

Implications for policy making

- Cost creating regulation has a larger impact on SMEs and start-ups than on incumbents
- Cost creating regulation has different trade effects depending on country size, geography and level of income
- Modes of supply are in many cases complementary
- Digitisation leads to changes in market structure:
 - Transforming some services to knowledge-capturing products
 - Changing the way production is organised
- Services trade costs affect the competitiveness of value chains

 and the location of activities along the value chain
- Domestic reforms e.g. related to licensing, permits, qualifications, standards, enforcement of competition policy, enforcement of IPR can reduce trade costs significantly





Please visit us at <u>http://oe.cd/stri</u>

