## **Effective Learning Environments**

# TEMPLATE FOR CASE STUDY COLLECTION



## **Template for Case Study Collection**

**Effective Learning Environments** 



This work is published under the responsibility of the Secretary-General of the OECD. The opinions expressed and arguments employed herein do not necessarily reflect the official views of OECD member countries.

This document, as well as any data and any map included herein, are without prejudice to the status of or sovereignty over any territory, to the delimitation of international frontiers and boundaries and to the name of any territory, city or area.

### © OECD 201

You can copy, download or print OECD content for your own use, and you can include excerpts from OECD publications, databases and multimedia products in your own documents, presentations, blogs, websites and teaching materials, provided that suitable acknowledgment of the source and copyright owner(s) is given. All requests for public or commercial use and translation rights should be submitted to *rights@oecd.org*. Requests for permission to photocopy portions of this material for public or commercial use shall be addressed directly to the Copyright Clearance Center (CCC) at *info@copyright.com* or the Centre français d'exploitation du droit de copie (CFC) at <u>contact@cfcopies.com</u>.

### Call for Case Studies

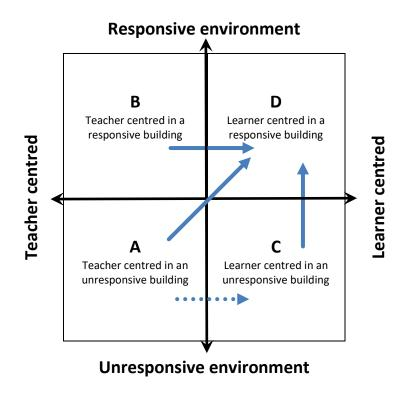
#### Transforming pedagogy and space together

Education is undergoing a transformation spurred by several major drivers: the need to develop in young adults the skills and ways of thinking, living together and working to thrive in the 21st century society; developments in our understanding about learning and how people learn; and, the ubiquity of technology in society, in the workplace and in education.

The OECD Effective Learning Environments is inviting the submission of case studies that explore how schools all around the world are transforming and aligning their pedagogical approaches and physical learning environments. The intention is to provide ideas and inspiration for school leaders, teachers and policy makers based on concrete practice.

#### Analytical framework

The OECD Effective Learning Environments project has developed an analytical framework for the collection and curation of a set of case studies. To do this it proposes a simple model that situates schools using two broad parameters characterising: a) the pedagogical environment and b) the spatial environment. This will allow case studies to be "mapped" along a spectrum: from a teacher-centric to a learner-centric pedagogical approach; and, from a responsive to a non-responsive spatial environment.



| 2

### Case study template

The case study would seek to describe:

Type and size of school; location.
Project information.
The pedagogical approach before transformation.
The physical learning environment before transformation.
The vision and educational brief for the new or renewed learning environment.
The process of developing the educational brief and how it was led and by who (school/client).
How the users (teachers, students, other staff, community) were engaged in the process.
The strategies adopted to manage pedagogical change.
The building design process and how the school user was engaged in the building design process.
The spatial design of the new or renovated spaces and how it meets the pedagogical needs.
How the transition to the new environment was or is being managed.
Whether there was training for teachers in how to use the new spaces and whether this training continues during occupancy of the building.
Whether the space and teaching is regularly evaluated
What changes are prompted and how are they carried out
- · ·

### **Template for Case Studies**

#### **General Instructions**

Please use the following template to describe the learning environment of the school.

Please address all of the questions and where they do not appear to be relevant to your context please put "not applicable" (N/A). There is no word limit for the text. The final section asks for supporting material such as photographs, diagrams, floor plans, evaluation reports etc. Please attach/enclose electronic versions of the information with the template.

Please return the completed template to Ria Sandilands in the OECD Secretariat (<u>Ria.Sandilands@oecd.org</u>) by **31 March 2019**. You may be contacted by the OECD Consultants Alastair Blyth (<u>A.Blyth@westminster.ac.uk</u>) and Julie Velissaratou (<u>jvel.mba2008@gmail.com</u>) for further information and any clarifications needed. The OECD may edit the case study prior to publication online.

### A. Context

### 1 General Information

- a) Name of the school
- b) Country
- c) Which of the following best describes the community in which the facility is located? Please pick only one from:
  - village, hamlet or rural area (>3 000 people)
  - small town (3 000-15 000 people)
  - town (15 000-100 000 people)
  - city (100 000-1 000 000 people)
  - large city (>1 000 000 people)
- Which level(s) of education does the facility serve? Please use at least one from:
  - Pre-primary (please specify day care centre, kindergarten, other)
  - Primary
  - Lower secondary
  - Higher secondary
- e) Please provide the numbers of:
  - i) full-time (FT) students currently in the school:
  - ii) part-time (PT) students currently in the school:
  - iii) full-time (FT) teachers currently in the school:
  - iv) part-time (PT) teachers currently in the school:
- f) What is the total capacity of the facility (i.e. the number of full-time students that the institution is able to enrol to receive educational instruction within the building)?

### 2 Project Information

- a) What is the type of project? Please pick only one from:
  - New building
  - Extension (the expansion of existing buildings)
  - Renovation
  - Part extension and renovation
- b) In what year was the project (construction, extension or renovation) completed?
- c) Approximately what is the gross surface area\* of the construction, extension or renovation, in m<sup>2</sup>?
- d) Approximately what is the gross surface area\* of the whole school, in m<sup>2</sup>?
- e) Please provide the name of the architectural firm (if relevant):
- f) Please provide the name of the client (was the school the client or the education authority?):

\*The gross surface area is the total area in square metres (m2) of all educational buildings designated for teaching, recreation, technology, storage, and any other purpose. It is usually measured around the exterior walls of buildings. It excludes grounds and covered walkways linking buildings, roof overhangs, eaves or porches.

### B. Pedagogy and Space Before Transformation

### 1. Please describe the pedagogical approach before transformation


For example, how was teaching and learning organised in the school. How were the students grouped (e.g. by age? ability? specialism of the teachers?); what size were the groups (e.g. class sizes); approaches to teaching adopted widely or rarely; timetabling (e.g. set periods of time for classes); autonomy of the school and its teachers in deciding the pedagogical approach to use.

2. On a scale from 1 to 5, would you describe the original pedagogical approach as teacher<br/>centred or learner centred?12345Very teacher<br/>centredVery learner<br/>centredVery learner<br/>centred

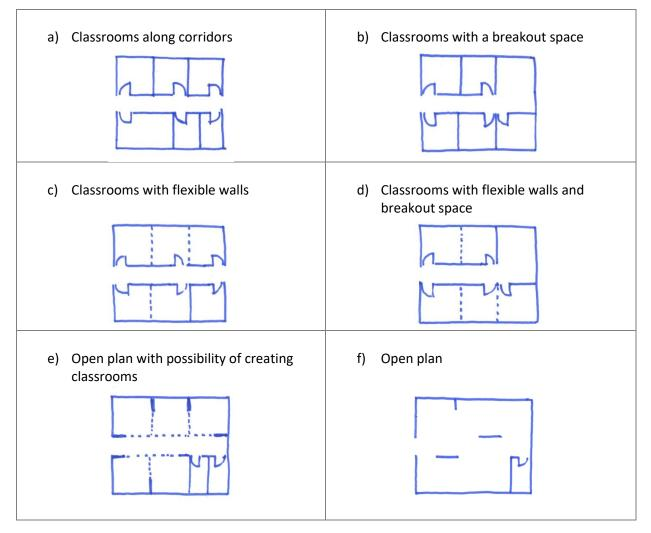
## **3.** Please provide examples of the layout of the physical learning environment before transformation

For example, the organisation of the spaces (e.g. classes entered through a corridor; multispaces arranged around assembly areas). | 5

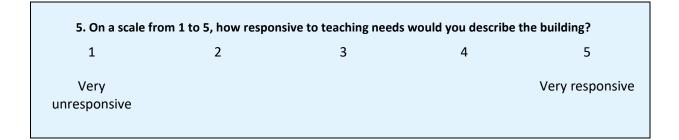
### TEMPLATE FOR CASE STUDY COLLECTION



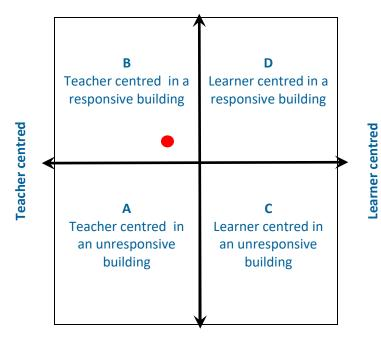
The following diagrams describe different combinations of spatial configurations from Closed Classrooms along corridors (a) to Open (f).







In the 2X2 matrix, where does the school stand before the transformation? Move the red dot below to position the school accordingly.



**Responsive environment** 

**Unresponsive environment** 

8

### C. Transforming Learning – The Educational Brief

### Please describe the:

**1. Vision for the new or renewed learning environment** For example, what is the approach to pedagogy in the school?

2. Would you describe the new pedagogical approach as teacher centred or learner centred?							
1	2	3	4	5			
Very teacher centred	Moderately teacher centred	Neutral	Moderately learner centred	Very learner centred			

#### 3. Process of developing the educational brief

For example, who was managing/leading the process (school/client)? Who was involved in the development of the educational brief (teachers, students, other staff, community)? How were the users engaged in the process and what was their input? What strategies were used to manage the pedagogical change? What resources were devoted to accompanying this transformation (e.g. time, funds, professional development for teachers etc)?

### D. Creating the Space – The Design Brief

Please describe the:

#### 1. Development of the design brief

Briefly describe the building design process and the process of developing the design brief. Who was managing/leading the process (school/client)? Who was involved in the development of the design brief (teachers, students, other staff, community)? How were the users engaged in the process and what was their input?


#### 2. The spatial design of the physical learning environment

How does the spatial design correspond to the pedagogical needs outlined in the educational brief? Give details about the organisation of the spaces (e.g. classes entered through a corridor; multi-spaces arranged around assembly areas). Does the school have autonomy in deciding how to best use the space?

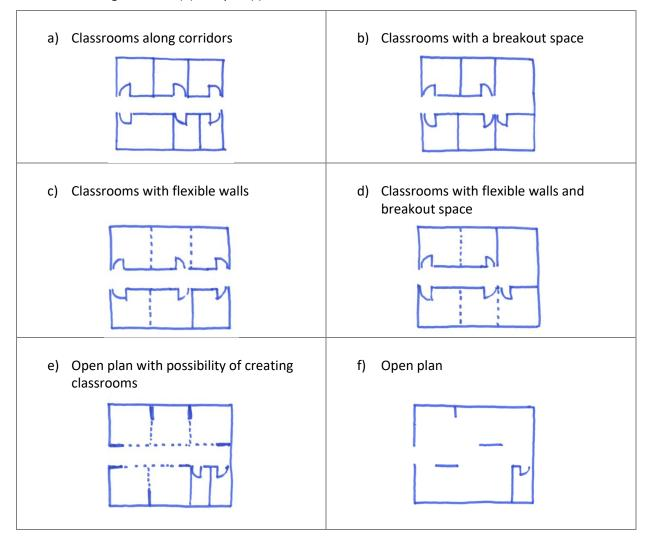
3. On a scale f building?	3. On a scale from 1 to 5, how responsive to teaching needs would you describe the new building?						
1	2	3	4	5			
Very unresponsive	Moderately unresponsive	Neutral	Moderately responsive	Very responsive			

TEMPLATE FOR CASE STUDY COLLECTION

### TEMPLATE FOR CASE STUDY COLLECTION



The following diagrams describe different combinations of spatial configurations from closed classrooms along corridors (a) to Open (f).



TEMPLATE FOR CASE STUDY COLLECTION

### E. Transition to the Transformed Environment

Please describe the:

### 1. Management of the transition to the new spaces

Briefly describe the process of the transition to the new environment. For example, who is managing/leading the process? What is expected by the school users? Were all elements of the educational and the design brief implemented? Did teachers receive a briefing or training in how to use the new spaces? Does the training continue during occupancy of the building?

### F. Evaluation

Please describe the:

#### 1. Evaluation of the new learning environment

Has the transformation process including the spaces themselves already been evaluated? If not, is it planned for the future? What is the format of the evaluation (e.g. parents' satisfaction review; users' perspectives; students' performance; independent audit) and who is leading the process? What were the key insights from the evaluation? What kind of changes may be initiated after the evaluation?

### 2. Continuous evaluation of the learning environment

*Is there a plan to periodically re-evaluate the learning environment? If so, at what time intervals?* 

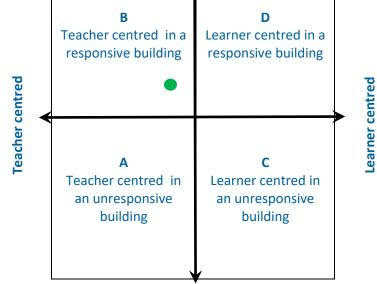
| 12

In the 2X2 matrix, where does the school stand after the transformation? Move the green dot below to position the school accordingly.

> **Responsive environment** В D Teacher centred in a Learner centred in a responsive building responsive building

> > **Unresponsive environment**

TEMPLATE FOR CASE STUDY COLLECTION



### G. Additional Comments

#### 1. Any additional comments

Please use this space to share any insights or advice you would want to share with other schools who are embarking upon their own transformation of pedagogy and space, based on your own experience

### Supporting material

Please supply illustrative material to support the case study (for example, photographs, drawings – such as floor plans, 3D drawings, sketches, organisational charts, evaluation reports), and any other information that would illustrate the transformational journey of the school. It would be helpful if you could provide a short caption with each image and diagram.

Also, please include a link to the school's website, as well as any other links you think are relevant to the case study.