OECD Outlooks.

OECD Science, Technology and Industry Outlook 2012

DOI: http://dx.doi.org/10.1787/sti outlook-2012-en

ISBN 978-92-64-17032-2 (print) ISBN 978-92-64-17039-1 (PDF)

© OECD 2012

Corrigenda

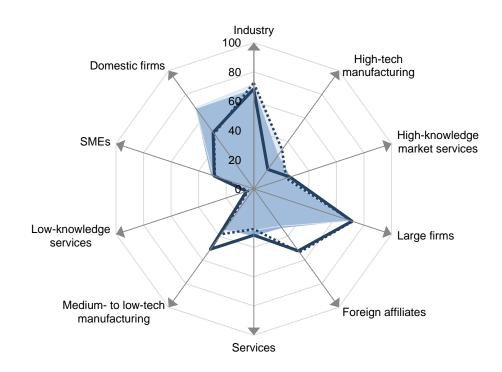
Page 247:

Panel 2. Structural composition of BERD, 2009.

The figure "Structural composition of BERD" has been replaced. The correct figure reads:

Panel 2. Structural composition of BERD, 2009
As a % of total BERD





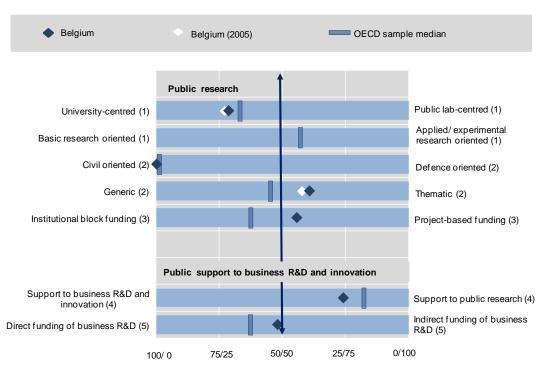
See also http://dx.doi.org/10.1787/888932690187

Page 251:

Panel 4. Overview of national innovation policy mix, 2010.

The figure "Overview of national innovation policy mix" has been replaced. The correct figure reads:

Panel 4. Overview of national innovation policy mix, 2010



See also http://dx.doi.org/10.1787/888932690206

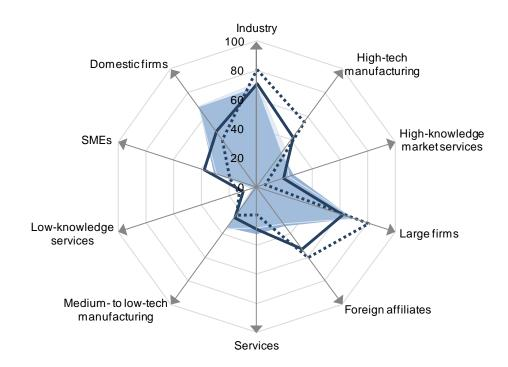
Page 307:

Panel 2. Structural composition of BERD, 2009.

The figure "Structural composition of BERD" has been replaced. The correct figure reads:

Panel 2. Structural composition of BERD, 2009
As a % of total BERD





See also http://dx.doi.org/10.1787/888932690472

Page 311:

Panel 3. Overview of national innovation policy mix, 2010.

The figure "Overview of national innovation policy mix" has been replaced. The correct figure reads:

Iceland Iceland (2005) OECD sample median Public research Public lab-centred (1) University-centred (1) Applied/ experimental Basic research oriented (1) research oriented (1) Civil oriented (2) Defence oriented (2) Generic (2) Thematic (2) Institutional block funding (3) Project-based funding (3) Public support to business R&D and innovation Support to business R&D and Support to public research (4) innovation (4) Indirect funding of business Direct funding of business R&D (5) R&D (5)

50/50

0/100

25/75

Panel 3. Overview of national innovation policy mix, 2010

See also http://dx.doi.org/10.1787/888932690491

100/0

Page 355:
Science base and Green innovation

In paragraphs "Science base" and "Green innovation", "557 Initiative" should read "577 Initiative".

75/25

Page 355:

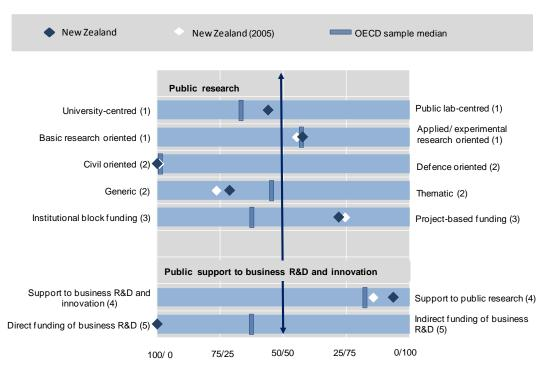
Panel 2. Share of BERD performed by SMEs, selected OECD countries (BERD<= 1% of GDP), 2005 and 2009

"As a % of GERD" should read "As a % of BERD".

Panel 4. Overview of national innovation policy mix, 2010.

The figure "Overview of national innovation policy mix" has been replaced. The correct figure reads:

Panel 4. Overview of national innovation policy mix, 2010



See also http://dx.doi.org/10.1787/888932690700

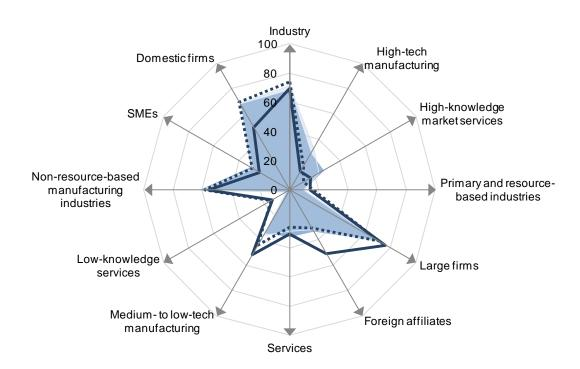
Page 363:

Panel 2. Structural composition of BERD, 2009.

The figure "Structural composition of BERD" has been replaced. The correct figure reads:

Panel 2. Structural composition of BERD, 2009
As a % of total BERD





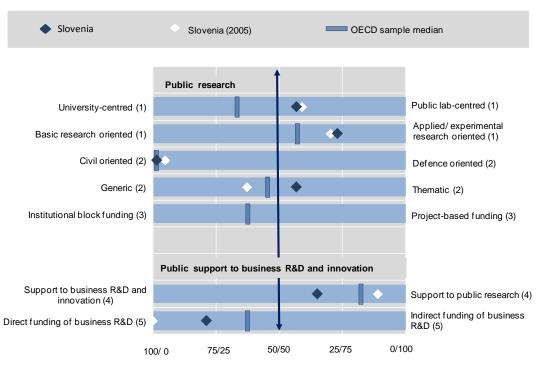
See also http://dx.doi.org/10.1787/888932690738

Page 379:

Panel 3. Overview of national innovation policy mix, 2010.

The figure "Overview of national innovation policy mix" has been replaced. The correct figure reads:

Panel 3. Overview of national innovation policy mix, 2010



See also http://dx.doi.org/10.1787/888932690814

Page 383:

Panel 2. GERD by source of funding, 2003-08

"As a % of total GERD" should read "Million 2005 USD PPPs".

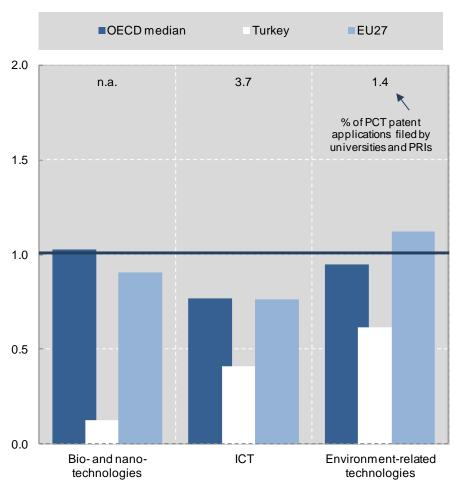
Page 399:

Panel 3. Revealed technology advantage in selected fields, 2007-09.

The figure "Revealed technology advantage in selected fields" has been replaced. The correct figure reads:

Panel 3. Revealed technology advantage in selected fields, 2007-09

Index based on PCT patent applications



See also http://dx.doi.org/10.1787/888932690909