Entrepreneurship at a Glance 2012

DOI: http://dx.doi.org/10.1787/entrepreneur_aag-2012-en

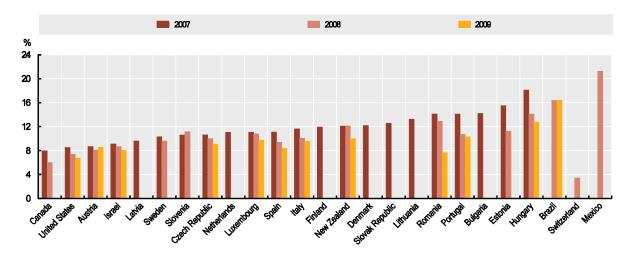
(ISBN 978-92-64-17309-5 (print) ISBN 978-92-64-17310-1 (PDF)

© OECD 2012

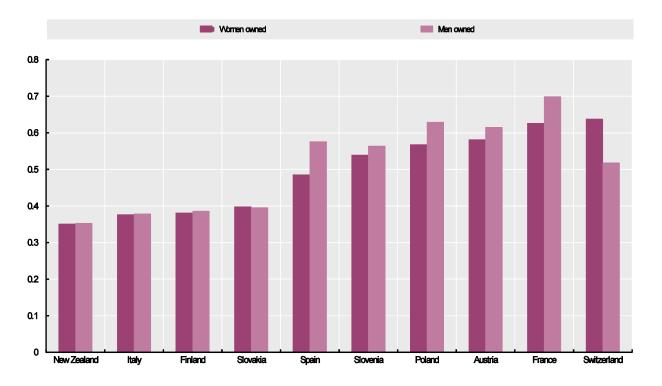
Corrigendum

Data for Slovenia have been modified into the following charts.

Page 65: Figure 4.1 *Employer enterprise birth rate, total economy, Percentage*



Page 101:Figure 7.10 *Three-year survival rate of women and men-owned enterprises, 2009 or latest available year*



Data for Canada have been added into the following charts.

Page 87:
Figure 6.1 Rate of high-growth enterprises, 2008 or latest available year (2009 in insert) measured by employment growth

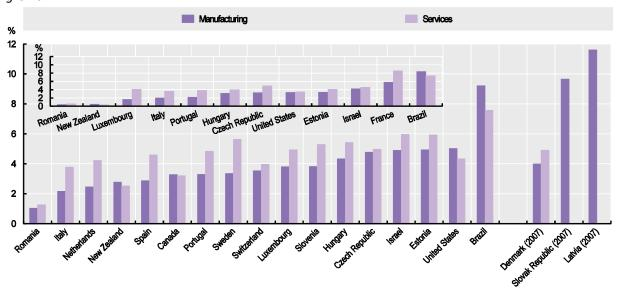
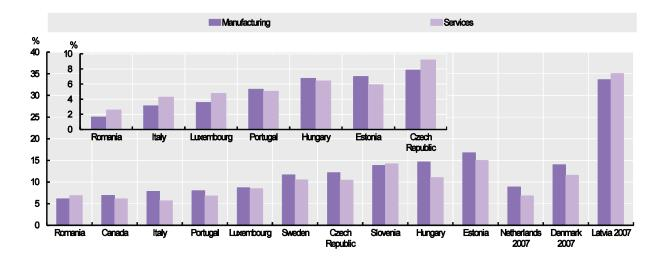


Figure 6.3 Rate of high-growth enterprises, 2008 or latest available year (2009 in insert) measured by turnover growth



Page 89:

Figure 6.4 Share of gazelles, 2008 or latest available year (2009 in insert) measured by employment growth

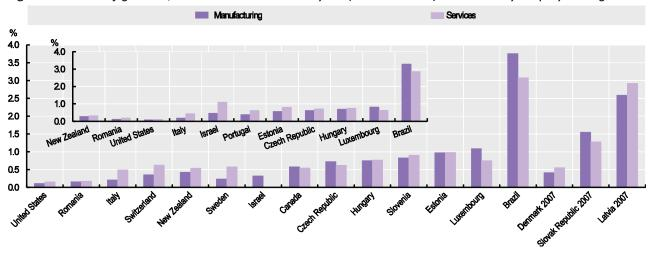


Figure 6.6 Share of gazelles, 2008 or latest available year (2009 in insert) measured by turnover growth

