Catching Up? Intergenerational Mobility and Children of Immigrants

DOI: http://dx.doi.org/10.1787/9789264288041-en

ISBN 978-92-64- 29017-4 (print) ISBN 978-92-64-28804-1 (PDF)

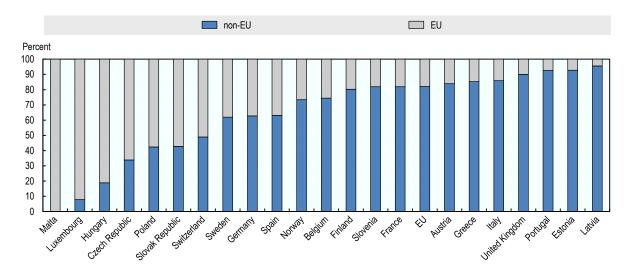
© OECD 2018

Corrigendum

Pages 15-16:

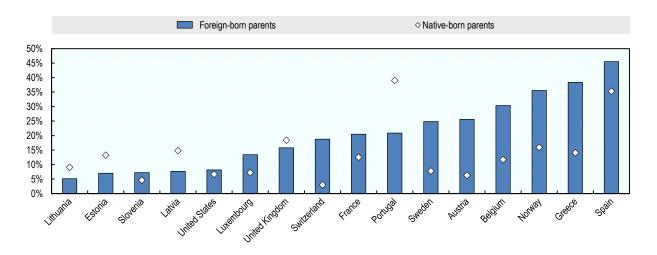
Figures 1.2, 1.3 and 1.4 have been corrected.

Figure 1.2. Native-born youth with immigrant parents, by parental origin, 15-34, European OECD countries, 2014



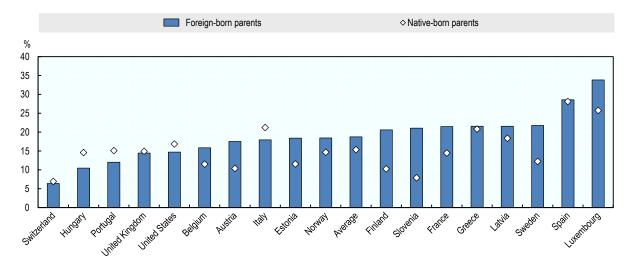
Source: OECD Secretariat calculations with data from national labour force surveys. See OECD and EU (forthcoming), Indicators of Immigrant Integration 2018: Settling In.

Figure 1.3. Share of low-educated native-born persons aged 25 to 34, by country of birth of parents, percentages, 2014



Source: European countries: EU Labour Force Survey Ad-hoc module 2014. United States: Current Population Survey.

Figure 1.4. NEET rates of youth aged 15 to 24, by parents' place of birth, percentages, 2014



Source: European countries: EU Labour Force Survey Ad-hoc module 2014. United States: Current Population Survey.