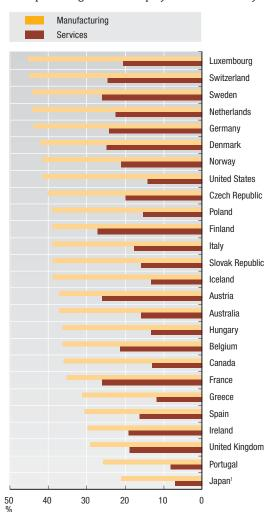
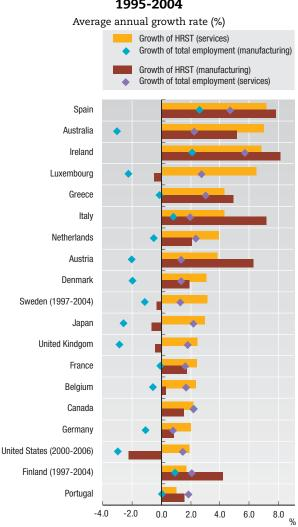
## **B.11. EMPLOYMENT OF HRST BY INDUSTRY**

## Share of HRST employees by industry,

As a percentage of total employees of the industry



## Growth of HRST employees by industry, 1995-2004



-4.0

-2.0

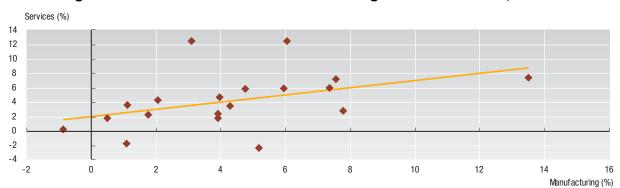
0.0

2.0

4.0

6.0

Change in the shares of HRST in the manufacturing and service sectors, 1995-2004



StatLink http://dx.doi.org/10.1787/117405408281

1. OECD calculations based on national estimations.