

OECD Services Trade Restrictiveness Index (STRI)

POLAND - 2023

Key findings

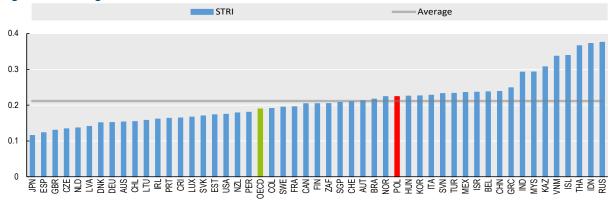
- The 2023 STRI of Poland is above the OECD average and relatively high compared to other countries in the STRI sample but changed only marginally compared to 2022.
- Conditions on the entry of natural persons seeking to provide services in the country on a temporary basis as intra-corporate transferees, contractual services suppliers or independent services suppliers remain more cumbersome than international best practice.
- Telecommunications is the most open services sector in Poland while legal services is the most restrictive, relative to the sectoral average.

Recommendation

Trade in services strengthens resilience across supply chains, facilitating environmental
sustainability and promoting greater inclusiveness. To ensure the benefits of open markets and
a rules-based international trading system, national and multilateral action is needed to lower
barriers and reduce trade costs, promote greater regulatory interoperability, and facilitate the
digital transformation of economies.

The 2023 STRI of Poland is above the OECD average, and relatively high compared to other countries in the STRI sample (Figure 1).

Figure 1. Average STRI across countries, 2023i



OECD (2023). STRI and TiVA databases.

Poland's index can be explained in large part by general regulations that apply to all sectors in the economy. Labour market tests and quotas apply to natural persons seeking to provide services in the country on a temporary basis as intra-corporate transferees, contractual services suppliers and independent services suppliers. The acquisition of land or real estate by foreigners is subject to authorisation. Rights under the public procurement law are limited to partners in regional trade agreements and members of the WTO's Government Procurement Agreement. The standards for cross-border transfer of personal data are set at the EU level. Transfers to non-EEA economies can take place when these ensure an adequate level of data protection or, in the absence of this, appropriate safeguards (e.g. binding corporate rules or standard data protection clauses) are in place.

The regulatory environment for services trade has tightened between 2017 and 2020 mostly due to economy wide measures on the temporary entry of non-EEA services suppliers (Figure 2). In 2023, indices remained unchanged compared to 2022 in all sectors.

Physical

infrastructure services

Market bridging and

supporting services

% 45 **2014-2018** 2018-2022 2022-2023 35 25 15 5 -5 -15 -25 -35 -45 **Felecommunication** Broadcasting Motion pictures Sound recording Maritime transport Courier services Distribution services Cargo-handling Storage and warehouse Freight-forwarding Legal services Commercial banking Architecture services **Engineering services** Computer services Air transport Road freight transport Rail freight transport Customs brokerage Accounting services Construction

Figure 2. Evolution of STRI indices by sector in Poland

Services Trade Restrictiveness Index, percentage change over the period 2014-2018, 2018-2022 and 2022-2023

OECD (2023). STRI database.

Digital network

Services trade barriers are significantly lower within the European Economic Area across all services sectors (Figure 2b). Poland maintains an open market for services suppliers from other EU Member States

Logistics and related services

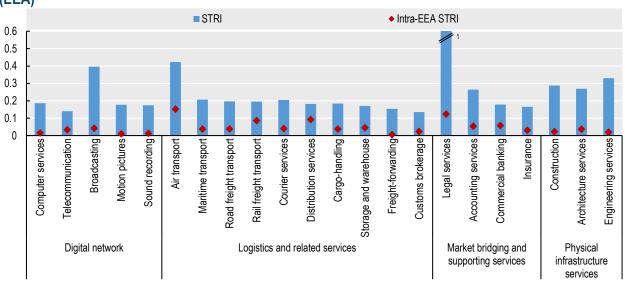


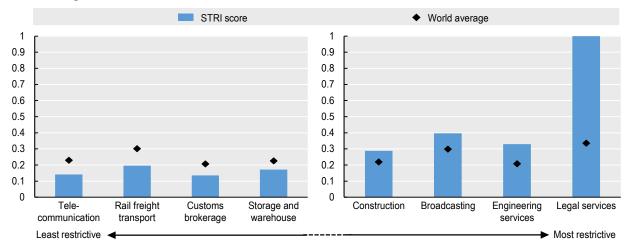
Figure 2b. Regulatory barriers affecting services trade within the European Economic Area (EEA)

Note: The traditional STRI indicates the level of restrictiveness on a most favoured nation (MFN) basis towards third countries, and the intra-EEA STRI indicates the level of restrictiveness towards EEA members. Intra-EEA STRI covers 24 countries (Austria, Belgium, Czech Republic, Denmark, Estonia, Finland, France, Germany, Greece, Hungary, Ireland, Iceland, Italy, Latvia, Lithuania, Luxembourg, Netherlands, Norway, Poland, Portugal, Slovak Republic, Slovenia, Spain, Sweden). Source: OECD (2023). STRI database.

Figure 3 ranks Poland's sectors relative to the respective sector's world average. Telecommunications, rail freight transport, logistics customs brokerage and logistics storage and warehouse are the sectors

with the relatively lowest scores. Conversely, construction, broadcasting, engineering services and legal services are the sectors with the relatively highest scores.

Figure 3. Sectoral breakdown - The least and most restricted sectors in Poland compared to world average



Note: Selection was made based on how far the sectors' score were from the world average score, as a percentage difference i.e. (STRI_{country}, sector - STRI_{world} average, sector) / STRI_{world} average, sector Source: OECD (2023). STRI database.

Telecommunications are the least restricted in Poland compared to the average STRI across all countries. The composition of the indices suggests that restrictions on foreign entry and to movement of people have had an impact compared to other countries. The measures that contributed to this index include a local presence requirement and restrictions on the acquisition and use of land and real estate by foreigners.

Legal services is the most restricted services sector in Poland. Restrictions on foreign entry and to movement of people are significant compared to best performers. Some of the measures that contribute the most to the score include equity restrictions that limit firm ownership to licensed professionals and the absence of recognition of foreign qualifications (Figure 4).

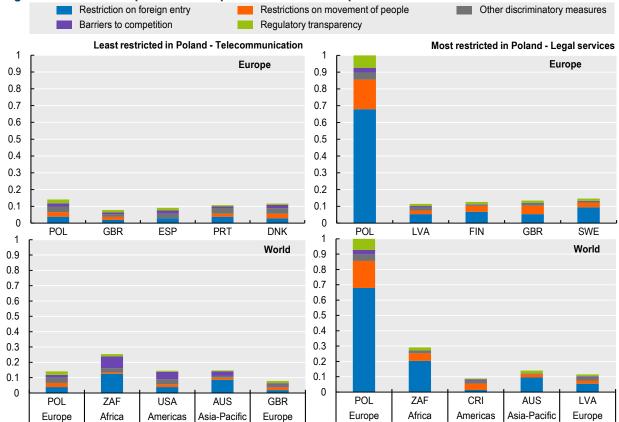


Figure 4. Poland compared to Europe and World's best performers

Source: OECD (2023). STRI database.

Recent policy changes

Several recent changes affecting Poland were due to changes in EU law. In August 2022, Regulation 2022/1031 (EU) entered into force, aiming to regulate access of third-country (non-EU) goods and services to the EU's public procurement and concession markets. At this stage, no implementing act restricting access to the EU procurement market has been adopted by the European Union. The Regulation applies to public procurement and concessions where the EU has not undertaken market access commitments in an international agreement.

In air transport, a series of temporary rules allowing airlines to retain historic slots, despite not using their slots according to the 80/20 grandfathering rule, were in place from 1 March 2020 to 25 March 2023 on grounds of reduced air traffic levels due to the COVID-19 pandemic. As of 26 March 2023, such slot relief rules are no longer in force.

In telecommunications, maximum Union-wide voice termination rates defined by Commission Delegated Regulation (EU) 2021/654 took effect on 1 July 2021. These maximum termination rates do not, however, generally apply to calls originating from countries outside the EU.

From 1 July 2021, the EU abolished the VAT de minimis regime for goods valued under EUR 22. In maritime transport, Commission Regulation (EU) 2020/436 extended the existing block exemption to liner shipping consortia from competition law until April 2024.

More information

- » Access all country notes, sector notes, and interactive STRI tools at http://oe.cd/stri
- » Read more about Services Trade Policies and the Global Economy
- » More information about measuring the regulatory environment for services trade in the Intra-EEA region: <u>oe.cd/intraeeaSTRI</u>
- » Contact the OECD Trade and Agriculture Directorate with your questions at stri.contact@oecd.org

ⁱNote: The STRI indices take values between zero and one, one being the most restrictive. The STRI database records measures on a Most Favoured Nation basis. Air transport and road freight cover only commercial establishment (with accompanying movement of people). The indices are based on laws and regulations in force on 31 October 2023. The STRI regulatory database covers the 38 OECD Members, Brazil, China, India, Indonesia, Kazakhstan, Malaysia, Peru, Russia, Singapore, South Africa, Thailand and Viet Nam. The statistical data for Israel are supplied by and under the responsibility of the relevant Israeli authorities. The use of such data by the OECD is without prejudice to the status of the Golan Heights, East Jerusalem and Israeli settlements in the West Bank under the terms of international law.