
# Mutual Agreement Procedure Statistics per jurisdiction

# San Marino

2017-2018, and 2020-2022 (post-MAP Statistics Reporting Framework)





Cases started before 1 January 2016	2022 Start inventory	Cases started	Cases closed	2022 End inventory
Transfer pricing cases	0	0	0	0
Other cases	0	0	0	0

Cases started as from 1 January 2016	2022 Start inventory	Cases started	Cases closed	2022 End inventory
Transfer pricing cases	0	0	0	0
Other cases	1	0	0	1

## Average time needed to close MAP cases

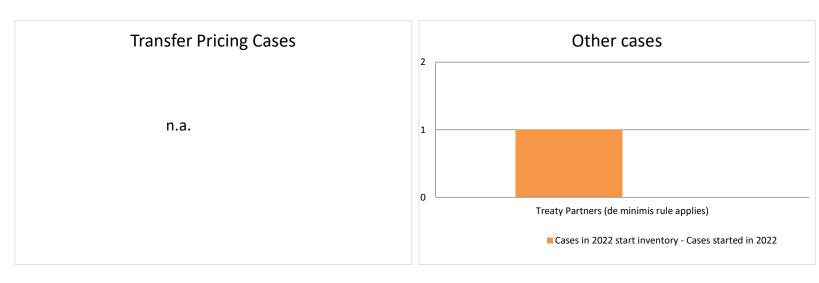
Cases started before 1 January 2016	Average time
Transfer pricing cases	n.a.
Other cases	n.a.

Cases started as from 1 January 2016	Start to End	Receipt to Start	Start to Milestone 1	Milestone 1 to End
Transfer pricing cases	n.a.	n.a.	n.a.	n.a.
Other cases	n.a.	n.a.	n.a.	n.a.

2022 MAP Statistics - San Marino.xlsx Page 1/9

## Overview of MAP partners (only for cases started as from 1 January 2016)

Note: the MAP cases started before 1 January 2016 and closed in 2022 are not shown in these graphs



The label "Treaty Partners (de minimis rule applies)" applies to treaty partners with which the number of cases in start inventory plus the number of cases started is at least 5. The relevant MAP statistics are aggregated under this category.

2022 MAP Statistics - San Marino.xlsx Page 2/9

# MAP Outcomes - TP cases n.a. MAP Outcomes - TP cases

Cases closed by outcome	denied MAP access	objection is not justified	withdrawn by taxpayer	unilateral relief granted	resolved via domestic remedy	agreement fully eliminating double taxation eliminated / fully resolving taxation not in accordance with tax treaty	partially eliminating double taxation /	taxation not in accordance with tax treaty	no agreement including agreement to disagree	any other outcome	Total
Transfer pricing cases (all)	0	0	0	0	0	0	0	0	0	0	0
Cases started before 1 January 2016	0	0	0	0	0	0	0	0	0	0	0
Cases started as from 1 January 2016	0	0	0	0	0	0	0	0	0	0	0
Other cases (all)	0	0	0	0	0	0	0	0	0	0	0
Cases started before 1 January 2016	0	0	0	0	0	0	0	0	0	0	0
Cases started as from 1 January 2016	0	0	0	0	0	0	0	0	0	0	0
All cases	0	0	0	0	0	0	0	0	0	0	0

					numb	er of pre-20	16 cases clos	ed during the re	porting period by	y outcome:				
	category of cases	no. of pre-2016 cases in MAP inventory on 1 January 2022	denied MAP access	objection is not justified	withdrawn by taxpayer	relief	resolved via domestic remedy	taxation / fully resolving taxation not in accordance	agreement partially eliminating double taxation / partially resolving taxation not in accordance with tax treaty	no taxation not in accordance	no agreement including agreement to disagree	any other outcome	no. of pre- 2016 cases remaining in on MAP inventory on 31 December 2022	2016 cases
	Column 1	Column 2	Column 3	Column 4	Column 5	Column 6	Column 7	Column 8	Column 9	Column 10	Column 11	Column 12	Column 13	Column 14
Row 1	Attribution/ Allocation	0	0	0	0	0	0	0	0	0	0	0	0	n.a.
Row 2	Others	0	0	0	0	0	0	0	0	0	0	0	0	n.a.
Row 3	Total	0	0	0	0	0	0	0	0	0	0	0	0	n.a.
	Notes:													

2022 MAP Statistics - San Marino.xlsx Page 4/9

					Table 1: A	Attribution / A	llocation MA	P Cases						
							number of po	st-2015 case	s closed during the	reporting period by or	utcome:			
	Treaty Partner	no. of post- 2015 cases in MAP inventory on 1 January 2022		denied MAP access	objection is not justified	withdrawn by taxpayer	unilateral relief granted		agreement fully eliminating double taxation eliminated / fully resolving taxation not in accordance with tax treaty		there is no	no agreement	any other outcome	no. of post- 2015 cases remaining in MAP inventory on 31 December 2022
	Column 1	Column 2	Column 3	Column 4	Column 5	Column 6	Column 7	Column 8	Column 9	Column 10	Column 11	Column 12	Column 13	Column 14
Row 1	Total	0	0	0	0	0	0	0	0	0	0	0	0	0
	Notes:													

					Table 2: Of	her MAP Ca	ses						
				number of post-2015 cases closed during the reporting period by outcome									
Treaty Partner	no. of post- 2015 cases in MAP inventory on 1 January 2022	no. of post- 2015 cases started during the reporting period	denied MAP access	objection is not justified	withdrawn by taxpayer	unilateral relief granted	resolved via domestic remedy	agreement fully eliminating double taxation / fully resolving taxation not in accordance with tax treaty	eliminating double taxation / partially resolving taxation not	agreement that there is no taxation not in accordance with tax treaty	including agreement to	any other	no. of post-2015 cases remaining in MAP inventory on 31 December 2022
Column 1	Column 2	Column 3	Column 4	Column 5	Column 6	Column 7	Column 8	Column 9	Column 10	Column 11	Column 12	Column 13	Column 14
Treaty Partners (de minimis rule applies)	1	0	0	0	0	0	0	0	0	0	0	0	1
Total	1	0	0	0	0	0	0	0	0	0	0	0	1

Notes

San Marino has no further comments.

		Table 1: Attribution	/ Allocation MAP Cases						
	average time taken (in months) for post-2015 cases from:								
	Treaty Partner	"Start" to "End"	Receipt of taxpayer's MAP request to "Start"	"Start" to Milestone 1	Milestone 1 to "End"				
	Column 1	Column 2	Column 3	Column 4	Column 5				
Row 1	Total	n.a.	n.a.	n.a.	n.a.				
	Notes:								

2022 MAP Statistics - San Marino.xlsx Page 7/9


MAP Statistics Reporting for the 2022 Reporting Period (1 January 2022 to 31 December 2022) for other Cases

Table 2: Other MAP Cases									
average time taken (in months) for post-2015 cases from:									
Treaty Partner	"Start" to "End"	Receipt of taxpayer's MAP request to "Start"	"Start" to Milestone 1	Milestone 1 to "End"					
Column 1	Column 2	Column 3	Column 4	Column 5					
Total	n.a.	n.a.	n.a.	n.a.					
Notes:									

Row 1

	Table 3: All MAP Cases												
		average time taken (in months) for post-2015 cases from:											
		"Start" to "End" Receipt of taxpayer's MAP request to "Start" to Milestone 1 Milestone 1 to "End"											
		Column 1	Column 2	Column 3	Column 4								
Row 1	Total Average Time	n.a.	n.a.	n.a.	n.a.								
	Notes:												

2022 MAP Statistics - San Marino.xlsx Page 9/9



Cases started before 1 January 2016	2021 Start inventory	Cases started	Cases closed	2021 End inventory
Transfer pricing cases	0	0	0	0
Other cases	0	0	0	0

Cases started as from 1 January 2016	2021 Start inventory	Cases started	Cases closed	2021 End inventory
Transfer pricing cases	0	0	0	0
Other cases	0	1	0	1

## Average time needed to close MAP cases

Cases started before 1 January 2016	Average time
Transfer pricing cases	n.a.
Other cases	n.a.

Note: the average time taken to close MAP cases that started before 1 January 2016 was computed by applying the following rules:

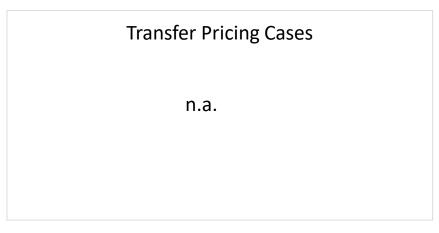
- (i) start date: the date when the MAP request was received; and
- (ii) end date: either the date of the closing letter sent to the taxpayer or the date of final closure of the case if no agreement was reached.

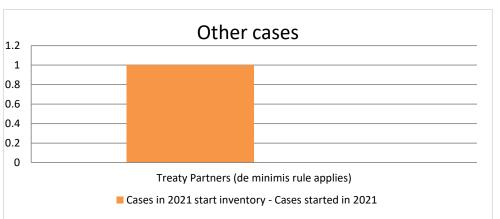
Cases started as from 1 January 2016	Start to End	Receipt to Start	Start to Milestone 1	Milestone 1 to End
Transfer pricing cases	n.a.	n.a.	n.a.	n.a.
Other cases	n.a.	n.a.	n.a.	n.a.

2021 MAP Statistics - San Marino.xlsx Page 1/9

## Overview of MAP partners (only for cases started as from 1 January 2016)

Note: the MAP cases started before 1 January 2016 and closed in 2021 are not shown in these graphs





The label "Treaty Partners (de minimis rule applies)" applies to treaty partners with which the number of cases in start inventory plus the number of cases started is less than 5. The relevant MAP statistics are aggregated under this category.

2021 MAP Statistics - San Marino.xlsx Page 2/9

## MAP Outcomes - TP cases

MAP Outcomes - other cases

n.a.

n.a.

Cases closed by outcome	denied MAP access	objection is not justified	withdrawn by taxpayer	unilateral relief granted	resolved via domestic remedy	agreement fully eliminating double taxation eliminated / fully resolving taxation not in accordance with tax treaty	partially eliminating double taxation / partially resolving	taxation not in accordance with tax treaty	no agreement including agreement to disagree	any other outcome	Total
Transfer pricing cases (all)	0	0	0	0	0	0	0	0	0	0	0
Cases started before 1 January 2016	0	0	0	0	0	0	0	0	0	0	0
Cases started as from 1 January 2016	0	0	0	0	0	0	0	0	0	0	0
Other cases (all)	0	0	0	0	0	0	0	0	0	0	0
Cases started before 1 January 2016	0	0	0	0	0	0	0	0	0	0	0
Cases started as from 1 January 2016	0	0	0	0	0	0	0	0	0	0	0
All cases	0	0	0	0	0	0	0	0	0	0	0

2021 MAP Statistics - San Marino.xlsx Page 3/9

#### Annex A

MAP Statistics Reporting for the 2021 Reporting Period (1 January 2021 to 31 December 2021)

						n	umber of pre-2	2016 cases closed during the rep	orting period by outcome:					
	category of cases	no. of pre-2016 cases in MAP inventory on 1 January 2021	denied MAP access	objection is not justified	withdrawn by taxpayer	unilateral relief granted	resolved via domestic remedy	agreement fully eliminating double taxation / fully resolving taxation not in accordance with tax treaty	agreement partially eliminating double taxation / partially resolving taxation not in accordance with tax treaty	agreement that there is no taxation not in accordance with tax treaty	no agreement including agreement to disagree		no. of pre-2016 cases remaining in on MAP inventory on 31 December 2021	average time taken (in months) for closing pre- 2016 cases during the reporting period
	Column 1	Column 2	Column 3	Column 4	Column 5	Column 6	Column 7	Column 8	Column 9	Column 10	Column 11	Column 12	Column 13	Column 14
w 1	Attribution/ Allocation	0	0	0	0	0	0	0	0	0	0	0	0	n.a
w 2	Others	0	0	0	0	0	0	0	0	0	0	0	0	n.a.
v 3	Total	0	0	0	0	0	0	0	0	0	0	0	0	n.a.
	Notes:				-	-		-		-	•			•

The label "Treaty Partners (de minimis rule applies)" applies to treaty partners with which the number of cases in start inventory plus the number of cases started is less than 5. The relevant MAP statistics are aggregated under this category.

MAP Statistics Reporting for the 2021 Reporting Period (1 January 2021 to 31 December 2021) for Attribution/Allocation Cases

					Table 1: A	Attribution / A	llocation MA	AP Cases						
							number of po	st-2015 case	s closed during the	reporting period by ou	rtcome:			
		no. of post- 2015 cases in MAP inventory on 1 January 2021	started during		objection is not justified	withdrawn by taxpayer	unilateral relief granted		eliminated / fully	taxation / partially	there is no	no agreement	any other outcome	no. of post- 2015 cases remaining in MAP inventory on 31 December 2021
	Column 1	Column 2	Column 3	Column 4	Column 5	Column 6	Column 7	Column 8	Column 9	Column 10	Column 11	Column 12	Column 13	Column 14
Row 1	Total	0	0	0	0	0	0	0	0	0	0	0	0	0
	Notes:													

The label "Treaty Partners (de minimis rule applies)" applies to treaty partners with which the number of cases in start inventory plus the number of cases started is less than 5. The relevant MAP statistics are aggregated under this category.

MAP Statistics Reporting for the 2021 Reporting Period (1 January 2021 to 31 December 2021) for other Cases

	Table 2: Other MAP Cases													
							number of po	st-2015 case	es closed during the	reporting period by o	outcome			
	Treaty Partner	no. of post- 2015 cases in MAP inventory on 1 January 2021	no. of post- 2015 cases started during the reporting period	denied MAP access	objection is not justified	withdrawn by taxpayer	unilateral relief granted	resolved via domestic remedy	agreement fully eliminating double taxation / fully resolving taxation not in accordance with tax treaty	agreement partially eliminating double taxation / partially resolving taxation not in accordance with tax treaty	agreement that there is no taxation not in accordance with tax treaty	including agreement to	any other outcome	no. of post-2015 cases remaining ir MAP inventory on 31 December 2021
	Column 1	Column 2	Column 3	Column 4	Column 5	Column 6	Column 7	Column 8	Column 9	Column 10	Column 11	Column 12	Column 13	Column 14
Row 1	Treaty Partners (de minimis rule applies)	0	1	0	0	0	0	0	0	0	0	0	0	1
	Total	0	1	0	0	0	0	0	0	0	0	0	0	1
	Notes:													

The label "Treaty Partners (de minimis rule applies)" applies to treaty partners with which the number of cases in start inventory plus the number of cases started is less than 5. The relevant MAP statistics are aggregated under this category.

MAP Statistics Reporting for the 2021 Reporting Period (1 January 2021 to 31 December 2021) for Attribution/Allocation Cases

		Table 1: Attribution /	Allocation MAP Cases		
			average time taken (in mon	ths) for post-2015 cases from:	
	Treaty Partner	"Start" to "End"	"Start" to "End"  Receipt of taxpayer's MAP request to "Start"		Milestone 1 to "End"
	Column 1	Column 2	Column 3	Column 4	Column 5
Row 1	Total	n.a.	n.a.	n.a.	n.a.
	Notes:				

The label "Treaty Partners (de minimis rule applies)" applies to treaty partners with which the number of cases in start inventory plus the number of cases started is less than 5. The relevant N

MAP Statistics Reporting for the 2021 Reporting Period (1 January 2021 to 31 December 2021) for other Cases

	Table 2: Other MAP Cases									
			average time taken (in mon	ths) for post-2015 cases from:						
	Treaty Partner	"Start" to "End"	Receipt of taxpayer's MAP request to "Start"	"Start" to Milestone 1	Milestone 1 to "End"					
	Column 1	Column 2	Column 3	Column 4	Column 5					
Row 1	Total	n.a.	n.a.	n.a.	n.a.					
	Notes:									

The label "Treaty Partners (de minimis rule applies)" applies to treaty partners with which the number of cases in start inventory plus the number of cases started is less than 5. The relev

MAP Statistics Reporting for the 2021 Reporting Period (1 January 2021 to 31 December 2021) for all Cases

			Table 3: All MAP Cases								
			average time taken (in months) for post-2015 cases from:								
		"Start" to "End"	Receipt of taxpayer's MAP request to "Start"	"Start" to Milestone 1	Milestone 1 to "End"						
		Column 1	Column 2	Column 3	Column 4						
Row 1	<b>Total Average Time</b>	n.a.	n.a.	n.a.	n.a.						
	Notes:										

2021 MAP Statistics - San Marino.xlsx Page 9/9

Cases started before 1 January 2016	2020 Start inventory	Cases started	Cases closed	2020 End inventory
Transfer pricing cases	0	0	0	0
Other cases	0	0	0	0

Cases started as from 1 January 2016	2020 Start inventory	Cases started	Cases closed	2020 End inventory
Transfer pricing cases	0	0	0	0
Other cases	0	0	0	0

2020 MAP Statistics - San Marino.xlsx Page 1/1

Cases started before 1 January 2016	2018 start inventory	Cases started	Cases closed	2018 end inventory
Transfer pricing cases	0	0	0	0
Other cases	0	0	0	0

Cases started as from 1 January 2016	2018 start inventory	Cases started	Cases closed	2018 end inventory
Transfer pricing cases	0	0	0	0
Other cases	0	0	0	0

Cases started before 1 January 2016	2017 start inventory	Cases started	Cases closed	2017 end inventory
Transfer pricing cases	0	0	0	0
Other cases	0	0	0	0

Cases started as from 1 January 2016	2017 start inventory	Cases started	Cases closed	2017 end inventory
Transfer pricing cases	0	0	0	0
Other cases	0	0	0	0

2017 MAP Statistics Page 1/1